

Fiscal Year Ending March 31, 2023 Third Quarter

Results Briefing Information Materials

Entrust Inc.

Securities Code: 7191



- Fiscal Year Ending March 31, 2023
 - Third Quarter Business Results
- 2 Company Plan for the Fiscal Year Ending March 31, 2023
- 3 Company Information



- Fiscal Year Ending March 31, 2023

 Third Quarter Business Results
- 2 Company Plan for the Fiscal Year Ending March 31, 2023
- 3 Company Information

Financial Highlights for the First Three Quarters

- Net sales and profits reached record highs
- Net sales increased by 29.7% year-on-year
- Operating profit increased by 40.5%

Net sales

4,656 million yen (+29.7% year-on-year)

Operating profit

1,210 million yen (+40.5% year-on-year)

Profit

740 million yen (+36.4% year-on-year)

Dividends forecast

13.5 yen (+1.5 yen year-on-year)

Market capitalization value

18.2 billion yen

*based on the closing price at the end of December

EPS

33.1 yen (+8.8 yen year-on-year)

Overview of Performance

- Sales increased significantly due to the growth in property rent guarantees
- In addition to the increase in revenue, operating profit also increased significantly as a result of curbing cost increases

(Million yen)

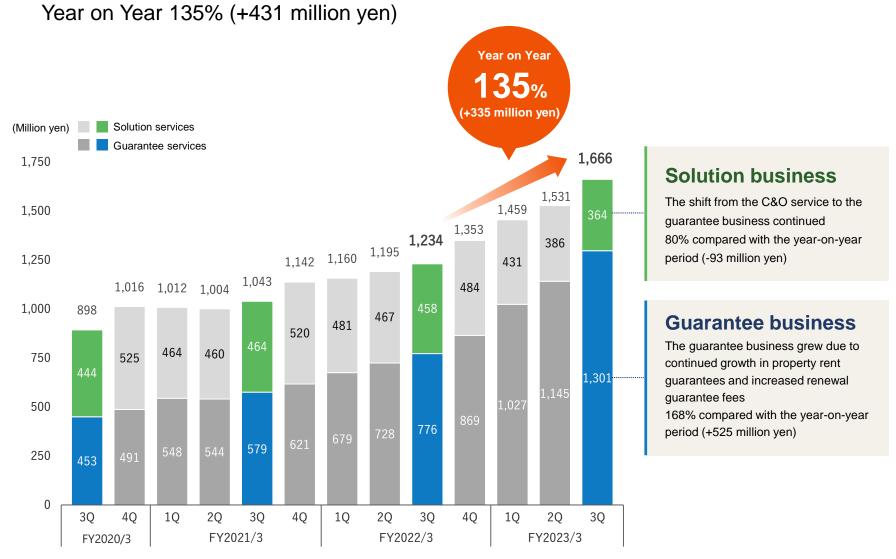
	2021/12 Actual	2022/12 Actual	Year-on-year	
Net sales	3,590	4,656	129.7%	
Operating profit	861	1,210	140.5%	
(Margin)	24.0%	26.0%	-	
Ordinary profit	864	1,208	139.7%	
(Margin)	24.1%	25.9 % -		
Net income	542	740	136.4%	
(Margin)	15.1%	15.9%	-	

Net sales increased to 129.7% Operating profit increased to 140.5%

- Property rent guarantees grew significantly as a result of the switchover from Solution services and an increase in the number of trades with existing customers (164.8% year-on-year)
- New contracts went strong for the medical care expense guarantees
- Bad debt costs increased due to an increase in subrogation payments as a result of growth in property rent guarantees; however, the rate of increase in bad debt expense remained stable

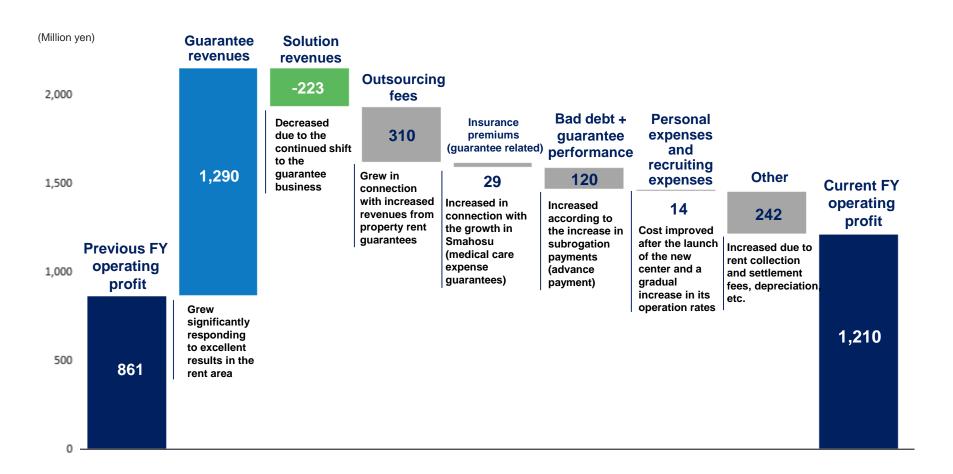
Net Sales by Quarter

■ Continuing from 2Q, sales in the guarantee business recorded substantial growth



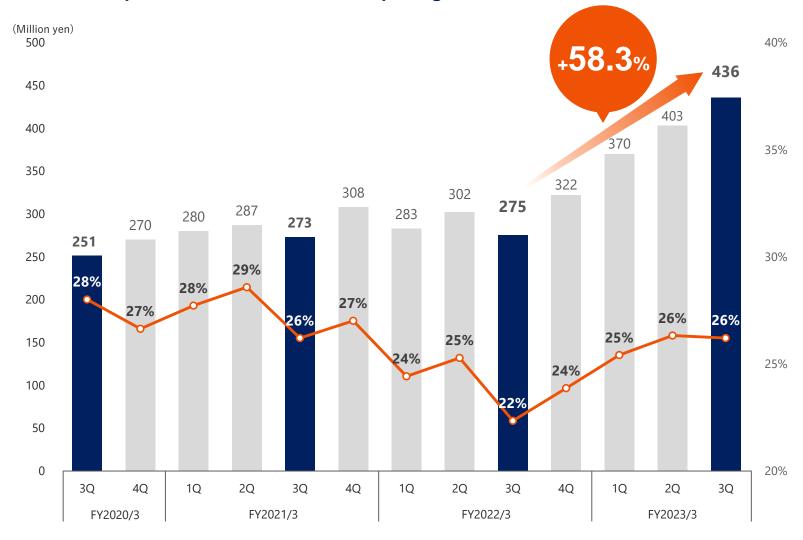
Analysis of Change in Operating Profit

- Strategic cost increase levels off
- Operating profit increased significantly due to the growth in guarantee revenues



Operating Profit by Quarter

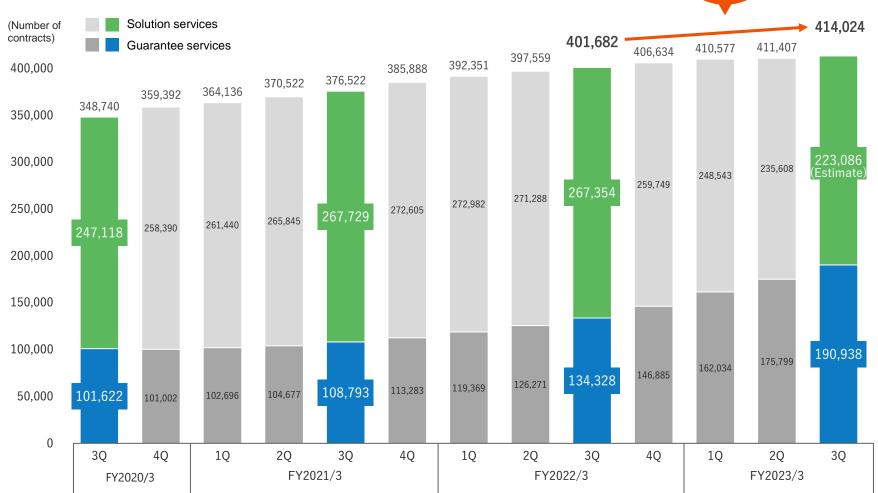
- Operating profit increased significantly (operating profit ratio: 26.2%)
- Margin also improved due to improved business efficiency and the elimination of one-time expenses associated with the opening of the new center, etc.



Number of Contracts in Property Rent Area

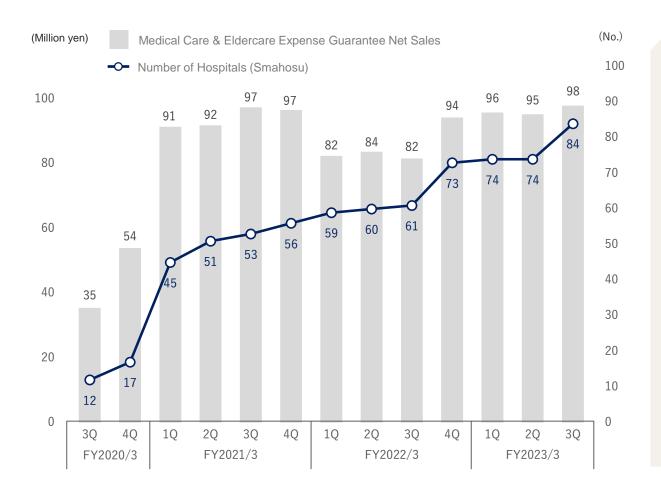
■ Growth driven by the guarantee area, with a steady increase in the number of contracts





Medical Care & Eldercare Expense Guarantee Sales by Quarter

- Sales activities in the medical care area are normalized, and requests for quotation are rapidly increasing
 - The former product Niji ended its service in September 2022 in principle
 - · Facilitating switchover to Smahosu and planning to increase the number of hospitals
 - · Implementation confirmed for 21 additional hospitals by March 2023



Partner data

Co-signer Agent System
 Smahosu continued to grow

84 medical facilities <u>+11 compared</u>
with the end of the previous fiscal year
(+15 new hospitals, -4 continued hospitals)

22,409 hospital beds

 Hospitalization set with medical care expense guarantee and other products

72 medical facilities 12,850 hospital beds

Eldercare expense guarantees
 210 eldercare service providers

+5 compared with the end of the previous fiscal year

Other Financial Data (Balance Sheet)

		(Million yen)		
	2021/12 (Previous fiscal year)	2022/12 (Current fiscal year)	Change in amount	
Current assets	4,895	6,216	1,321	
Cash and deposits	3,014	3,895	881	
Accounts receivable - trade	201	205	3	
Advances paid	1,925	2,533	607	
Other	412	457	45	
Allowance for doubtful accounts	-658	-875	-217	
Non-current assets	953	1,005	51	
Property, plant, and equipment	90	85	-4	
Intangible assets	259	219	-40	
Investments and other assets	603	699	96	
Current liabilities	1,534	2,215	680	
(Contract liabilities)	1,085	1,521	436	
(Reserve for fulfillment of guarantees)	111	161	50	
Non-current liabilities	95	106	11	
Net assets	4,218	4,900	681	
Total assets	5,848	7,222	1,373	

Increased in connection with the increased number of contracts in the property rent area

Contract liabilities* increased as new contracts in property rent guarantees increased (40% increase)

* Sources of earnings from the next month



- Fiscal Year Ending March 31, 2023

 Third Quarter Business Results
- Company Plan for the Fiscal Year Ending March 31, 2023
- 3 Company Information

Summary and Progress of the Plan for the Entire Fiscal Year

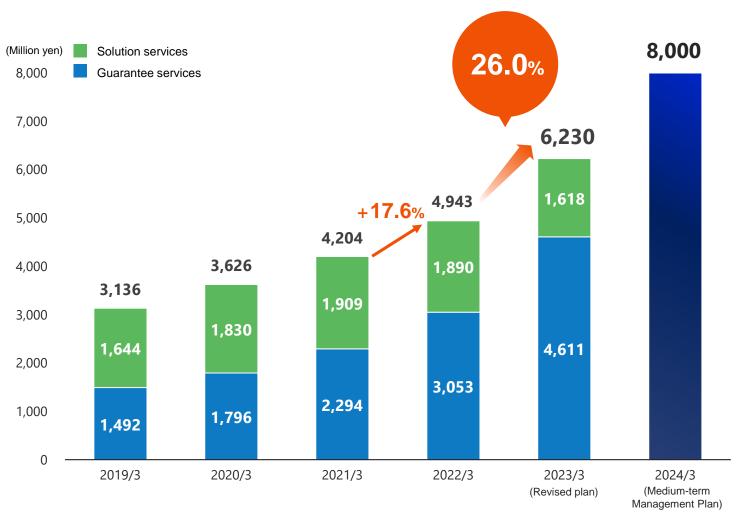
- The full-year plan has been revised up following the strong results in the first half
- Sales growth plan to exceed the fiscal year ended March 31, 2022
- Operating profit to improve after the increase in bad debt costs becomes stable as a result of the establishment of a system to handle the increase in guarantee contracts, and due to the elimination of one-time expenses associated with the opening of the new center

(Million yen)

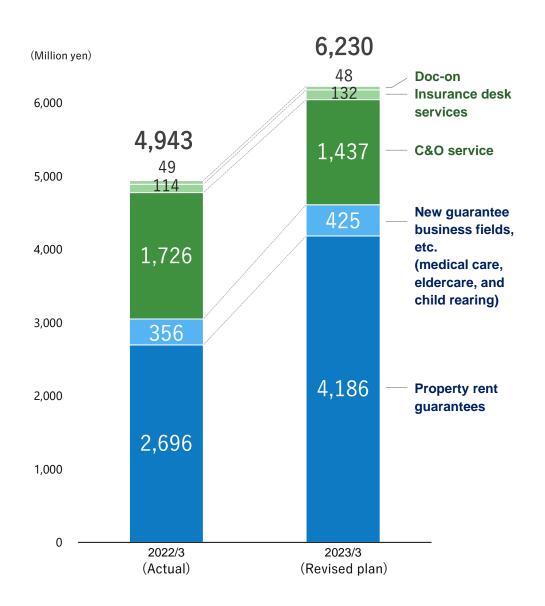
	Actual 2022/3	Initial plan 2023/3	Revised plan 2023/3	Year-on- year	Actual 2022/12	Annual progress rate
Net sales	4,943	6,200	6,230	126.0%	4,656	74.7%
Operating profit	1,184	1,450	1,530	129.2%	1,210	79.1%
(Margin)	24.0%	23.4%	24.6%	-	26.0%	-
Ordinary profit	1,179	1,450	1,530	129.7%	1,208	79.0%
(Margin)	23.9%	23.4%	24.6%	-	25.9%	-
Net income	779	910	955	122.5%	740	77.5%
(Margin)	15.8%	14.7%	15.3%	-	15.9%	-

Net Sales by Year and Plan

- Progressing steadily towards 8 billion yen in net sales and 2 billion yen in operating profit in the Medium-term
 Management Plan
- Property rent guarantees are projected to exceed expectations relative to the Medium-term Management Plan
- For medical care expense guarantees, strengthening the structure to pile up contracts



Annual Targets for Net Sales (Details)



Solution business

Doc-on and Insurance desk servicesContinue to expand sales

C&O service

Continued switchover to guarantee services

Guarantee business

Property rent guarantees

Significant increase in renewal guarantee fees due to stock buildup and increase in monthly renewal-type contracts

Medical care expense guarantees

Reflects the impact of COVID-19 on the plan based on FY2022, after the decline of guarantee fee levels off

Eldercare expense guarantees

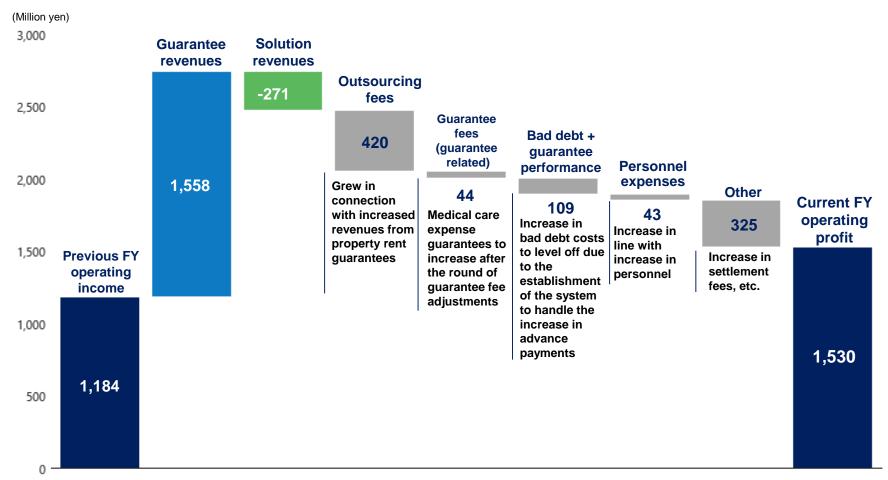
Increase efforts to expand sales as COVID-19 subsides

Child rearing expense guarantees

Establish a business base for improving the content of products

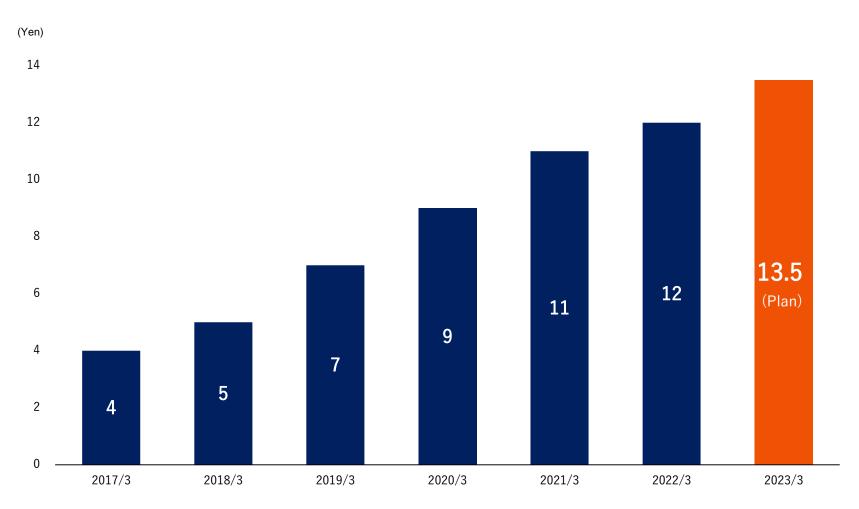
Analysis of Change in Operating Profit (Plan)

■ Increase in bad debt costs is expected to level off due to the establishment of the system to handle the increase in guarantee contracts, and one-time costs associated with the opening of the new center to be eliminated



Dividends by Year and Plan

- Dividends will be increased by 0.5 yen from the initial plan to 13.5 yen following the strong results in the first half
- Planning to increase dividend payments for the seventh consecutive year

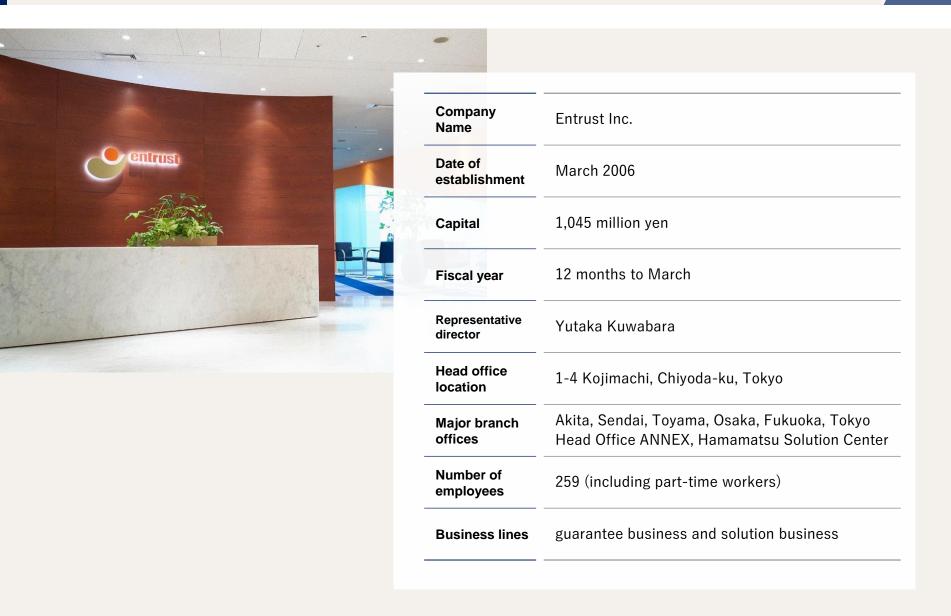




- Fiscal Year Ending March 31, 2023

 Third Quarter Business Results
- 2 Company Plan for the Fiscal Year Ending March 31, 2023
- 3 Company Information

Company Profile (As of December 31, 2022)



Business Lines

Developing the guarantee business to take on risks and the solution business to meet needs

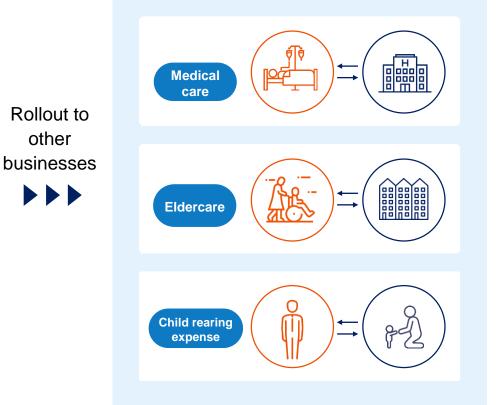


Business Lines

Guarantee business

Assume debt delinquency risk and provide various services pertaining to guarantees

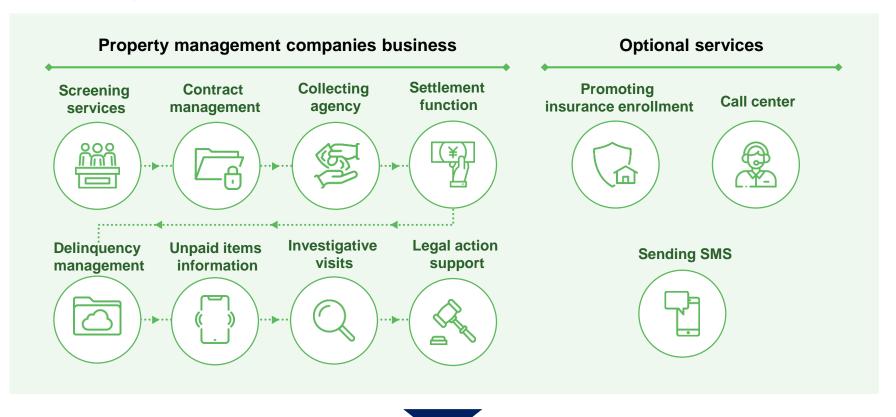




Business Lines

Solution business

Providing a unique business support service based on know-how cultivated in the field of property rent guarantees





Toward a society in which guarantors guarantee the credit of individuals as companies, something previously supported by the local ties or relatives

Management companies, hospitals, etc.



Requiring unlimited personal joint and several guarantees

- In actuality, collection of debts from co-signers is not always possible, and the problem of accounts receivable is also acute
- May lead to lost opportunities due to inability to properly assess creditworthiness

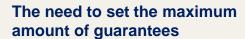
User (Individual)

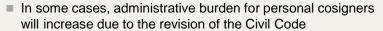


Secure guarantors, which has always been difficult

- Difficult to get a cosigner for various reasons such as not wanting others to know the illness and weakening of human relationships
- Meanwhile, there are cases of bankruptcy due to having taken on the role of cosigner

Transformation of society Revision of Civil Code





 Collection of debts in excess of the maximum amount will become more difficult than ever

It will be more difficult to secure a guarantor

It may be harder than ever to ask to be a cosigner. By presenting the maximum amount of the guarantee, you may be refused by the other person, saying, "I can't pay that much."

New Society

Social systems guarantee the creditworthiness of individuals.

Guarantors guarantee individuals as companies

Diversification of risk by underwriting multiple guarantees

Asymmetries between lenders and borrowers will be eliminated throughout society to stimulate all transactions

- Appropriate assessment by screening system
- A solid financial foundation to preserve trust

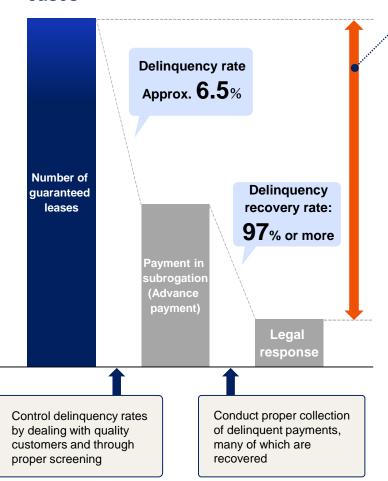
Improving the overall efficiency of society

Profit structure for guarantees

About

120,000

cases



This gap is the source of profit

Three key factors that generate profits

Assessment

- Precise management through accurate risk assessment
- Improved economics (high profit margins) by selecting quality lenders/borrowers rather than reckless expansion
- Create a cycle of customer base expansion

Collection

- Compliance-driven collection (Certified by the strict screening for the listing)
- Steadily carry out legitimate legal procedures
- Efficient recovery schemes by professional staff and IT/infrastructure to support them

Expertise

- Build up screening and collection know-how (expertise)
- Free client (property management companies, hospitals, etc.) staff from tasks they are not familiar with
- Resolve needs by proposing solutions

Accelerate implementations in hospitals in cooperation with a major non-life insurance company

Average account receivable per hospital

Approx. 4.5 million yen*

* *In-house research

External factors for expanding demand

- Revision of Civil Code
- Increase in the number of foreign visitors to Japan
- Increase in out-of-pocket medical costs

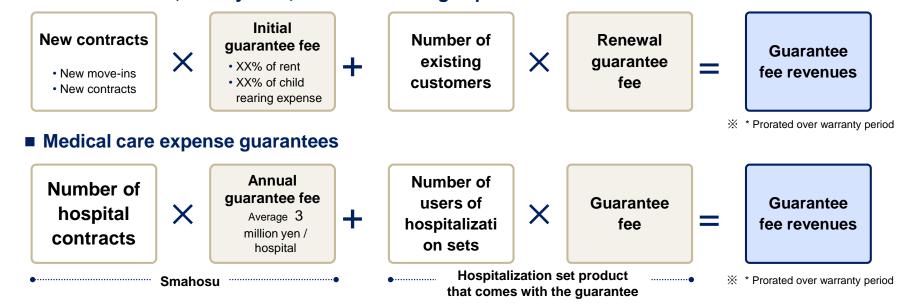
Number of hospitals nationwide Approx. **8,300 Our results Entrust Inc. target**

Total number of medical facilities

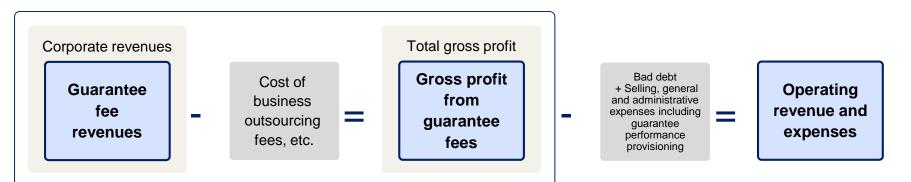
Approx. 180,000

Key KPIs

■ Guarantee rent, elderly care, and child rearing expenses



Financial structure





The statements concerning business results projections stated in these materials are based on judgments derived from information available at that time, and actual results may differ materially from those projected, depending on a variety of factors. Factors that have the potential to affect actual business results include a deterioration in the business environment or economic conditions, trends surrounding laws, regulations, and related rules, and unfavorable rulings in litigation.

If you have any comments or questions regarding these materials or any other IR-related matters, please contact us at the contact point for inquiries below.

Contact for inquiries: Entrust Inc. IR Email: ent-ir@entrust-inc.jp